

# **KPI** Benchmarking

Charlotte Holl - PMO

November 2023

This report presents KPI benchmarking data for Colchester, compared to Colchester CIPFA nearest neighbours, for the following KPIs. Data currently available is indicated next to each KPI. The grey line indicates the median.

Data for 2021/22 has been provided where there are gaps in data for 2022/23 or data for 2022/23 is not yet available.

- Waste residual (2021/22 annual data)
- Waste recycled (2021/22 annual data)
- Housing Benefit (2021/22 and 2022/23 annual data)
- Council Tax collections (2021/22 annual data)
- NNDR collections (2021/22 annual data)

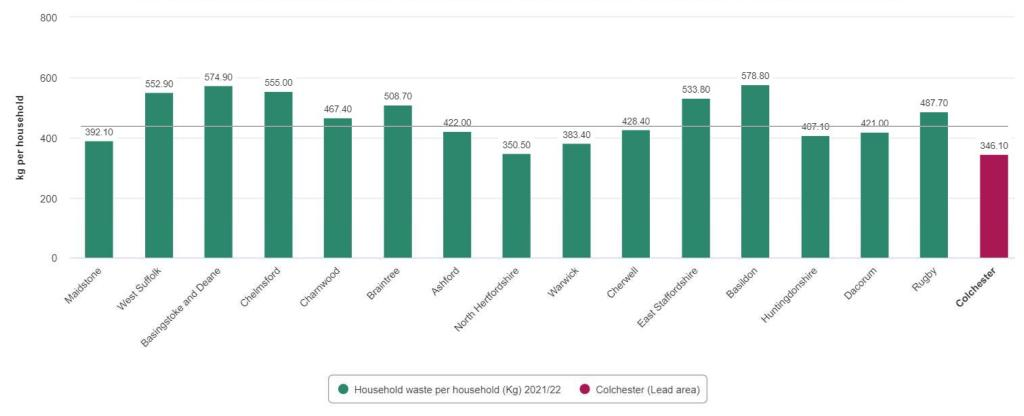
Collated annual data is not yet available for the Homelessness and Sickness KPIs. Comparative data is not yet available on LG Inform for Repairs and Local Council Tax Scheme.

Source: LG Inform, November 2023



### Waste – residual per household (2021/22)

### Residual household waste per household (annual) (2021/22) for Colchester & Colchester CIPFA nearest neighbours



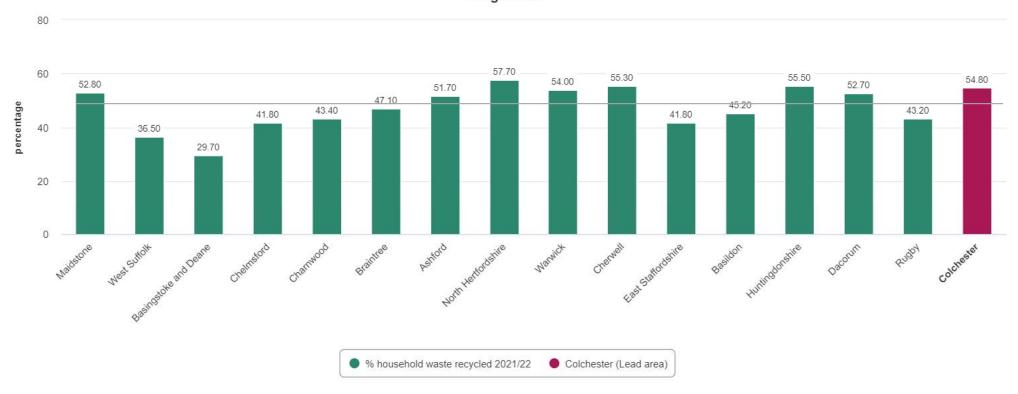
#### Source:

Department for Environment, Food and Rural Affairs, Local authority collected waste management, Residual household waste per household (annual), Data updated: 24 Mar 2023



### Waste - percentage of waste recycled, composted, reused (2021/22)

## Percentage of household waste sent for reuse, recycling and composting (annual) (2021/22) for Colchester & Colchester CIPFA nearest neighbours



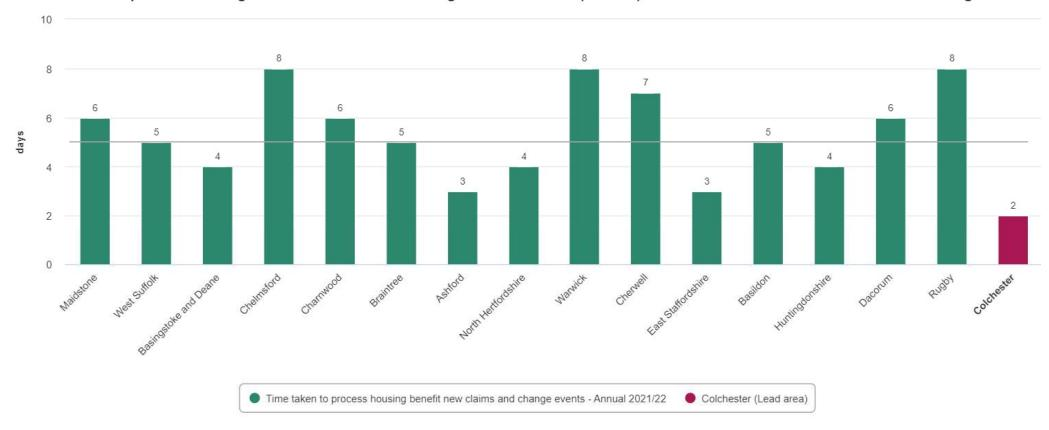
#### Source:

Department for Environment, Food and Rural Affairs, Local authority collected waste management, Percentage of household waste sent for reuse, recycling and composting (annual), Data updated: 24 Mar 2023



### Housing Benefit (2021/22)

Time taken to process housing benefit new claims and change events - Annual (2021/22) for Colchester & Colchester CIPFA nearest neighbours



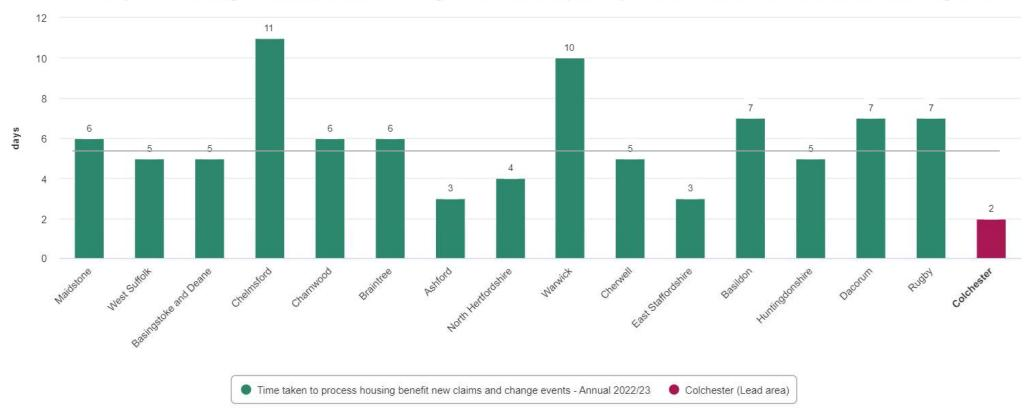
#### Source

Department for Work and Pensions, Housing Benefit: statistics on speed of processing (SoP), Time taken to process housing benefit new claims and change events - Annual, Data updated: 01 Aug 2023



### Housing Benefit (2022/23)

Time taken to process housing benefit new claims and change events - Annual (2022/23) for Colchester & Colchester CIPFA nearest neighbours



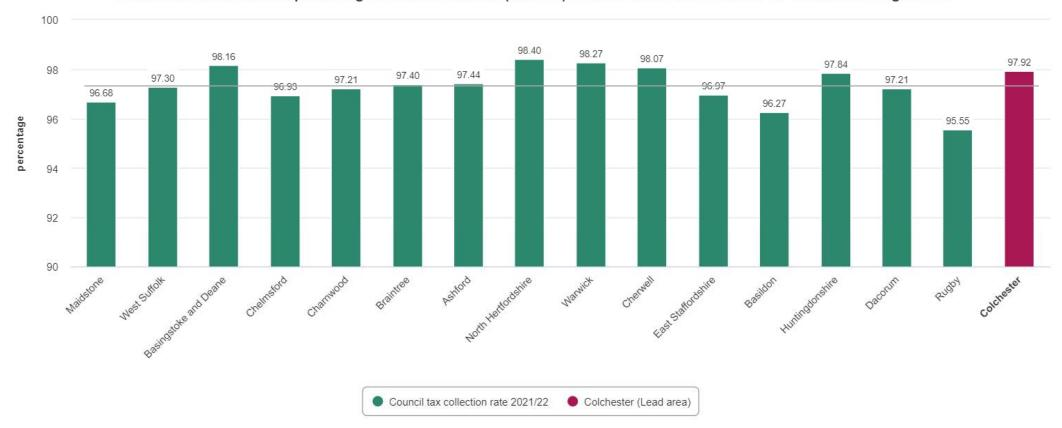
#### Source:

Department for Work and Pensions, Housing Benefit: statistics on speed of processing (SoP), Time taken to process housing benefit new claims and change events - Annual, Data updated: 01 Aug 2023



### Council Tax collections (2021/22)

### Council tax collected as a percentage of council tax due (2021/22) for Colchester & Colchester CIPFA nearest neighbours



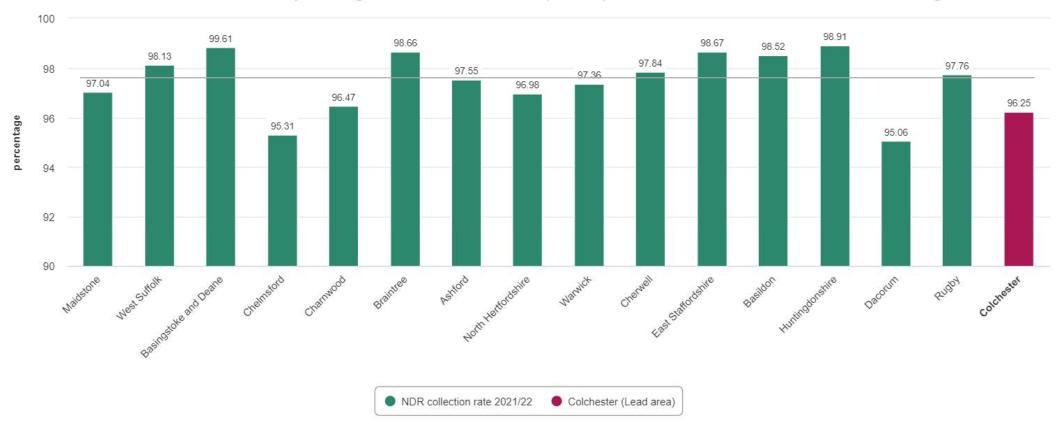
#### Source:

Department for Levelling Up, Housing & Communities, Council tax collection rates, Council tax collected as a percentage of council tax due, Data updated: 22 Jun 2023



### NNDR collections (2021/22)

### Non domestic rates collected as percentage non domestic rates due (2021/22) for Colchester & Colchester CIPFA nearest neighbours



#### Source:

Department for Levelling Up, Housing & Communities, Council tax collection rates, Non domestic rates collected as percentage non domestic rates due, Data updated: 22 Jun 2023

